AGENDA ITEM 2 A Action Item

MEMORANDUM

DATE:	April 6, 2017
TO:	El Dorado County Transit Authority
FROM:	Maria Harris, Human Resources Manager/Admin Services
SUBJECT:	Workers Compensation Trending Report
REQUESTED A	CTION:
	Receive and File El Dorado County Transit Authority

Workers Compensation Trending Report

BACKGROUND

On July 1, 2002 the El Dorado County Transit Authority (El Dorado Transit) moved the agency's worker compensation insurance coverage from the Association of Bay Area Governments (ABAG) Workers Compensation Insurance Pool (A Group Insurance Pool) into the Special Districts Risk Management Authority (SDRMA) Workers Compensation Insurance Pool (Self Insurance Program). The change in coverage resulted in improved claims management and cost savings.

El Dorado Transit contracts with York Risk Services Group, Inc. (York) formally known as Gregory B. Bragg & Associates, Inc., to efficiently and effectively administer all workers compensation claims.

DISCUSSION

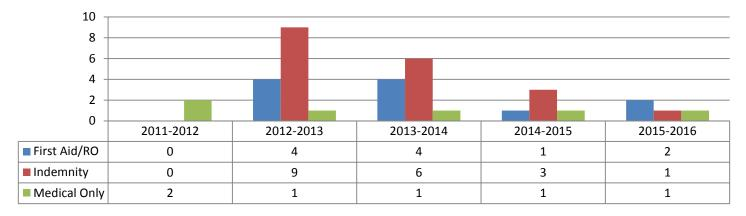
Dori Zumwalt, Senior Account Manager from York Risk Services Group will present the Workers Compensation Trending Report for El Dorado Transit. The report has been prepared for presentation to the Board of Directors with an update on El Dorado Transit's worker's compensation claim assessment over the previous five (5) years. This document will also be utilized to identify areas that require risk analysis such as the programs strengths and weaknesses.

FISCAL IMPACT

None

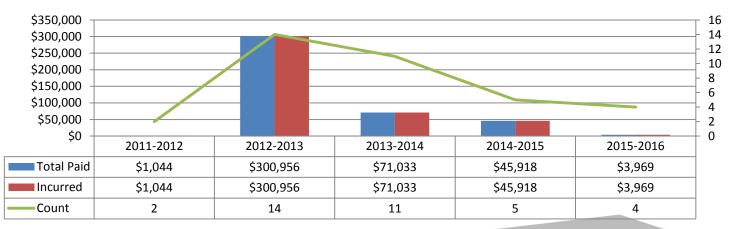


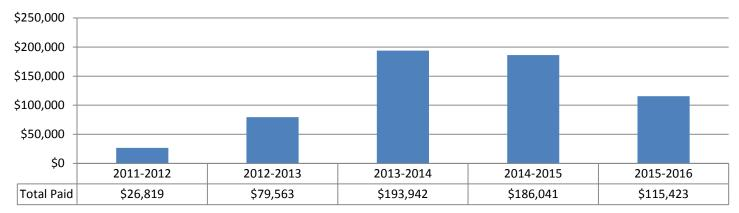
Trending Report for El Dorado Transit Authority April 2017



Claim Type by Fiscal Year

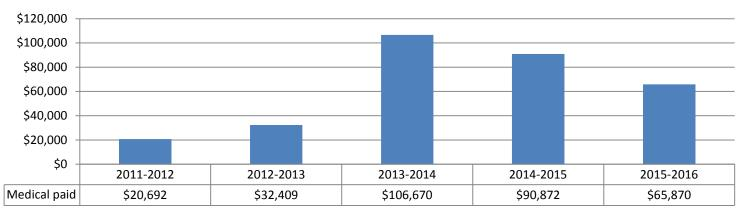
Total Paid and Incurred by Fiscal Year for Injuries within the Fiscal Year



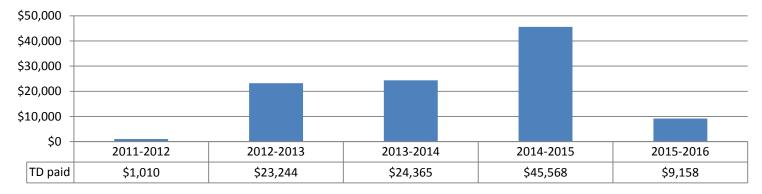


Total Paid During Fiscal Year Regardless of Injury Date

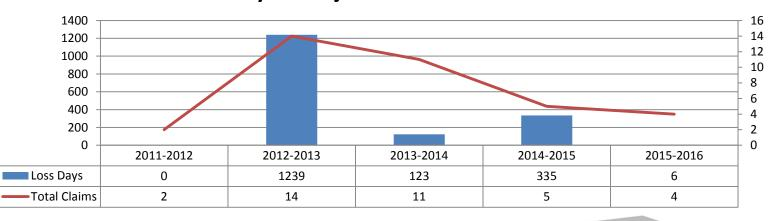
Medical Paid During Fiscal Year Regardless of Injury Date

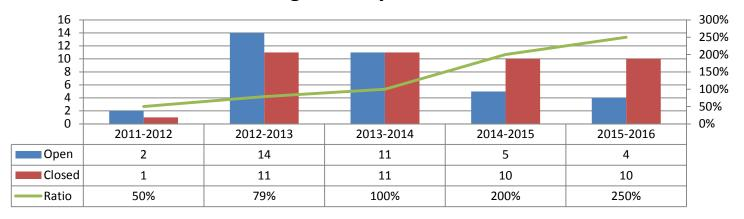


Temporary Disability Paid During Fiscal Year Regardless of Injury Date



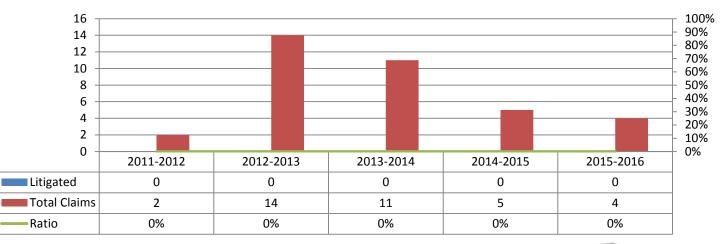
Loss Days for Injuries within Fiscal Year

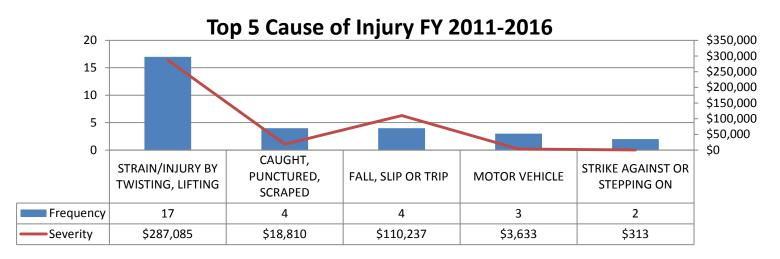




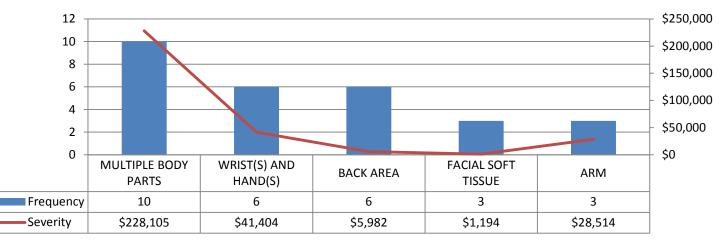
Closing Ratio by Fiscal Year

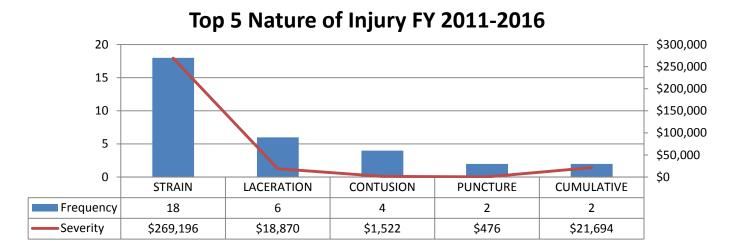
Litigation Ratio by Fiscal Year



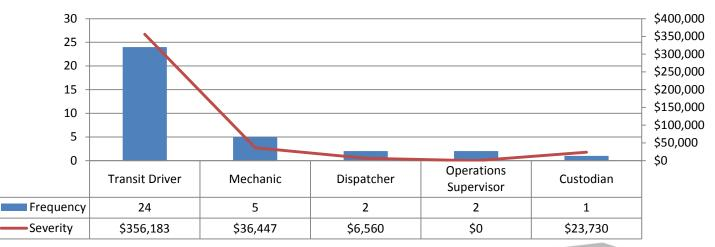


Top 5 Part of Body Injured FY 2011-2016





Top 5 Occupation of Injury FY 2011-2016



Occupation by Severity FY 2011-2016

Occupation	Frequency	Severity	Average
Transit Driver	24	\$356,183	\$14,841
Machania	5	60C 447	¢7.200
Mechanic	د	\$36,447	\$7,289
Dispatcher	2	\$6,560	\$3,280
Operations Supervisor	2	\$0	\$0
Custodian	1	\$23,730	\$23,730

Top 10 Claims FY 2011-2016

Claim	Injury Date	Description	Status	Paid	Incurred
SDWA-555709		Employee fell out of new bus and injured left wrist, elbow, ankle, shoulder, hip, and finger.	С	\$108,978.75	\$108,978.75
SDWA-555514		Employee felt a pop in left shoulder after pulling fare vault from the bus.	С	\$91,818.33	\$91,818.33
SDWA-556665	1/8/2013	Cumulative trauma claim to bilateral wrists.	С	\$64,771.33	\$64,771.33
SDWA-556960		Employee was lifting bicycle rack to stow away and felt a pop in left upper arm.	С	\$27,281.34	\$27,281.34
SDWA-556191		Employee injured right arm, wrist, shoulder, neck and back when pulling up to enter the bus.	С	\$26,101.11	\$26,101.11
SDWA5563010		Employee injured left ankle when slipped while walking up bus steps.	с	\$23,730.06	\$23,730.06
SDWA-555819		Employee was releasing air brake on the bus and strained left thumb and wrist.	С	\$23,034.58	\$23,034.58
SDWA-556510		Employee filed a claim for cumulative trauma to right knee and foot, and lower and upper extremities as a result of job duties.	С	\$18,283.80	\$18,283.80
SDWA-556932		Employee injured right hand when a fan belt struck his hand against a metal bracket.	С	\$17,550.99	\$17,550.99
SDWA-555843		Employee was reaching to grab the vault through the dispatch window and injured right wrist and elbow.	С	\$6,560.21	\$6,560.21